



# JPM Emerging Markets Debt A (mth) - HKD / LU0727846858 / A1W9WR / JPMorgan AM (EU)

Last 05/22/2024 <sup>1</sup>	Region		Branch			Type of yield	Туре	
6.81 HKD	Emerging Markets		Bonds: Focus Public Sector			paying dividend Fixed-Income Fund		ne Fund
■ JPM Emerging Markets Debt A  ■ Benchmark: IX Anleihen Staaten o	priepriatri USD	2022	2023	0.03	10% 8% 6% 4% 2% 0% -2% -4% -6% -8% -10% -12% -14% -16% -18% -22% -24%	Risk key figures SRI 1  Mountain-View Fund A A A A A  Yearly Performa 2023 2022 2021 2020 2019	Δ	5 6 7  EDA <sup>3</sup> 74  +9.71%  -19.41%  -3.44%  +4.58%  +12.67%
Master data			Conditions			Other figures		
Fund type	Single	e fund	Issue surcharge		3.00%	Minimum investment	U	SD 35,000.00
Category	Bonds		Planned administr. fee 0.00%		0.00%	Savings plan -		
Sub category	Bonds: Focus Public Sector		Deposit fees 0.00%			UCITS / OGAW Yes		
Fund domicile	Luxembourg		Redemption charge 0.50%					0.00%
Tranch volume	(05/22/2024) USD 7.28 mill.		Ongoing charges -				0.00%	
Total volume	(05/22/2024) USD 1,28	33.85 mill.	Dividends			Investment comp	oany	
Launch date	2/1/2012 No 01.07.		09.04.2024		0.03 HKD		JPMorgan AM (EU)	
KESt report funds					0.03 HKD	PO Box 275, 2012, Luxembo		
Business year start					0.03 HKD			Luxembourg
Sustainability type			09.01.2024		0.03 HKD https://wwv		v.jpmorganassetmanagement.de	
Fund manager F	Pierre-Yves Bareau, Emil Ba	bayev	08.12.2023		0.03 HKD			
Performance	1M	6	M YTD	1Y	2	2Y 3Y	5Y	Since start
Performance	+1.34%	+8.26	5% +1.63%	+10.85%	+7.98	3% -11.21%	-4.78%	+16.92%
Performance p.a.	-			+10.82%	+3.9	1% -3.89%	-0.97%	+1.35%
Sharpe ratio	2.55	2.	10 0.07	1.06	0	.01 -0.96	-0.52	-0.34
Volatility	5.39%	6.46	5% 5.97%	6.64%	8.32	2% 8.05%	9.19%	7.19%
Worst month	-	-1.90	9% -1.90%	-2.93%	-8.6	1% -8.64%	-17.14%	-17.14%
Best month	-	5.47	7% 5.06%	5.47%	7.1	7% 7.17%	8.15%	8.15%
Maximum loss	-0.74%	-2.92	2% -2.92%	-7.30%	-15.69	9% -30.88%	-30.88%	-

Austria, Germany, Switzerland

<sup>1</sup> Important note on update status: The displayed date refers exclusively to the calculation of the NAV.
2 The Mountain-View Data Fund Rating calculates a computative ranking for funds using yield, volatility and trend data. For more information visit MVD Funds Rating
3 Displays the Ethical-Dynamical Ratio calculated according to standard criteria. The maximum value is 100. For more information visit EDA

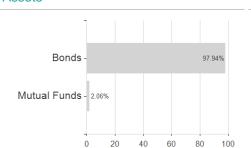





# JPM Emerging Markets Debt A (mth) - HKD / LU0727846858 / A1W9WR / JPMorgan AM (EU)

#### Assessment Structure

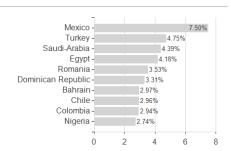




## Largest positions



### Countries



## Issuer Duration Currencies

