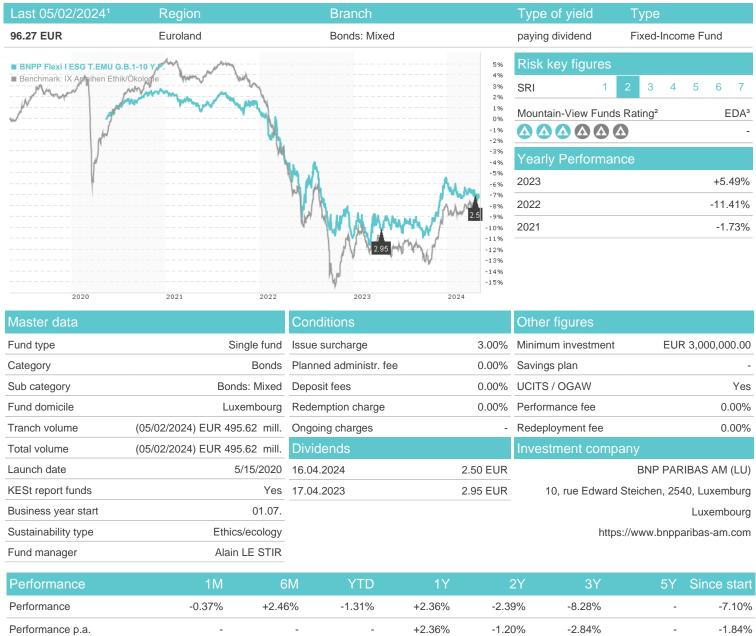




BNPP Flexi I ESG T.EMU G.B.1-10 Y.P. / LU2020657164 / A2P3JN / BNP PARIBAS AM (LU)



Performance	1M	6M	YTD	1Y	2Y	3Y	5Y	Since start
Performance	-0.37%	+2.46%	-1.31%	+2.36%	-2.39%	-8.28%	-	-7.10%
Performance p.a.	-	-	-	+2.36%	-1.20%	-2.84%	-	-1.84%
Sharpe ratio	-2.13	0.32	-2.22	-0.38	-0.98	-1.47	-	-1.41
Volatility	3.89%	3.73%	3.48%	3.87%	5.11%	4.53%	0.00%	4.02%
Worst month	-	-1.13%	-1.13%	-1.43%	-3.45%	-3.45%	0.00%	-3.45%
Best month	-	2.37%	2.37%	2.37%	2.43%	2.43%	0.00%	2.43%
Maximum loss	-0.98%	-2.14%	-1.62%	-2.15%	-7.95%	-13.70%	0.00%	-

Distribution permission

Germany, Luxembourg

¹ Important note on update status: The displayed date refers exclusively to the calculation of the NAV.
2 The Mountain-View Data Fund Rating calculates a computative ranking for funds using yield, volatility and trend data. For more information visit MVD Funds Rating

³ Displays the Ethical-Dynamical Ratio calculated according to standard criteria. The maximum value is 100. For more information visit EDA

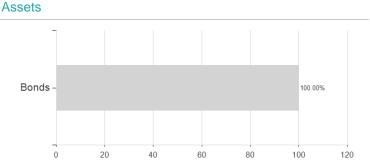




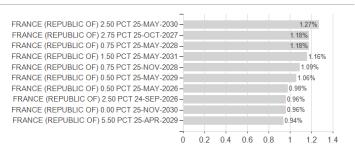
BNPP Flexi I ESG T.EMU G.B.1-10 Y.P. / LU2020657164 / A2P3JN / BNP PARIBAS AM (LU)

Assessment Structure

7 tooosomont Otractar



Largest positions



Countries Rating

