



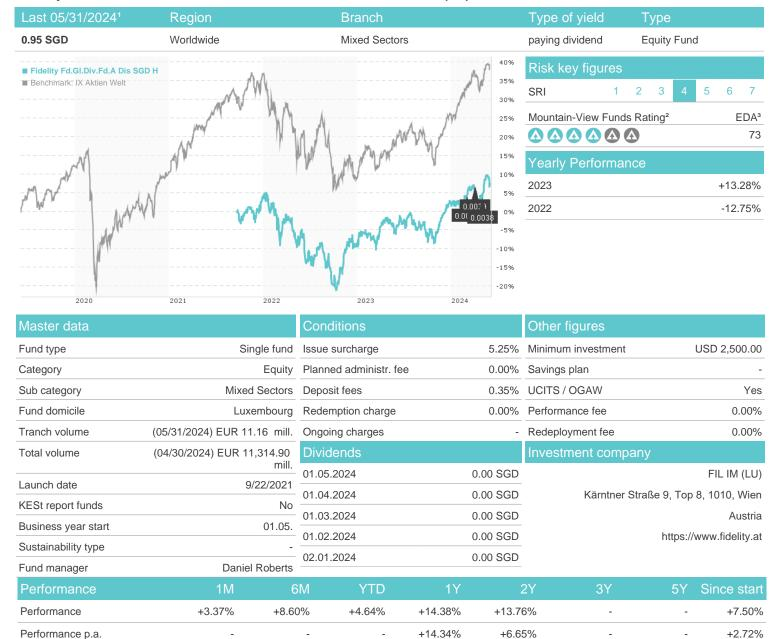
-0.08

12.99%

-7.35%

7.51%

Fidelity Fd.Gl.Div.Fd.A Dis SGD H / LU2375672263 / FF0265 / FIL IM (LU)



Maximum loss

Sharpe ratio

Worst month

Best month

Volatility

Distribution permission Austria, Germany, Switzerland 4.73

9.28%

-2.69%

1.74

8.16%

-2.86%

7.51%

-4.77%

0.93

8.46%

-2.86%

3.79%

-4.77%

1.15

9.23%

-4.53%

7.51%

-8.16%

0.24

0.00%

-7.35%

7.51%

0.00%

0.00%

0.00%

0.00%

0.00%

12.12%

-7.35%

7.51%

-16.48%

¹ Important note on update status: The displayed date refers exclusively to the calculation of the NAV.
2 The Mountain-View Data Fund Rating calculates a computative ranking for funds using yield, volatility and trend data. For more information visit MVD Funds Rating

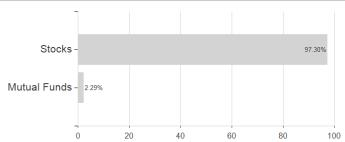
³ Displays the Ethical-Dynamical Ratio calculated according to standard criteria. The maximum value is 100. For more information visit EDA

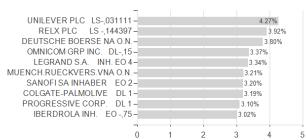


Fidelity Fd.Gl.Div.Fd.A Dis SGD H / LU2375672263 / FF0265 / FIL IM (LU)









Countries Branches Currencies

