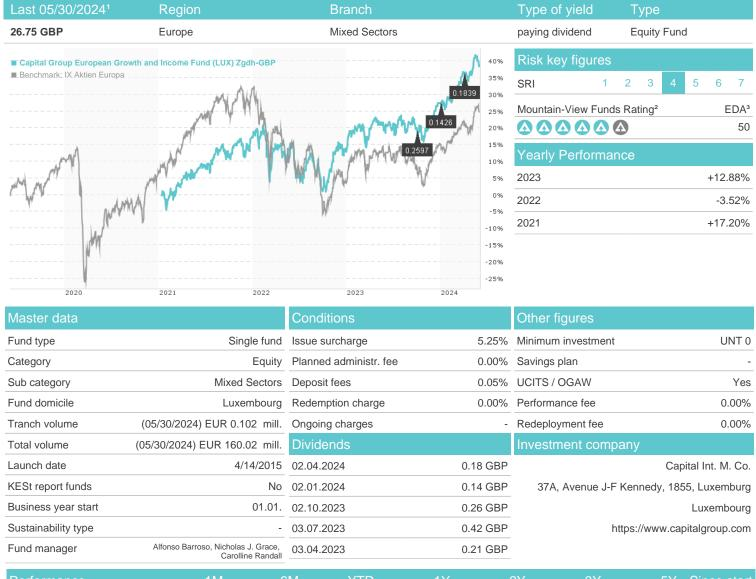




Capital Group European Growth and Income Fund (LUX) Zgdh-GBP / LU1217767315 / A14RTF / Capital Int. M. Co.



Performance	1M	6M	YTD	1Y	2Y	3Y	5Y	Since start
Performance	+2.10%	+13.12%	+8.81%	+15.99%	+20.04%	+28.73%	-	+38.87%
Performance p.a.	-	-	-	+15.95%	+9.55%	+8.79%	-	+10.21%
Sharpe ratio	2.81	3.40	2.56	1.38	0.52	0.41	-	0.53
Volatility	8.89%	7.19%	7.49%	8.86%	11.05%	12.17%	0.00%	12.08%
Worst month	-	-0.59%	-0.59%	-3.21%	-8.44%	-8.44%	0.00%	-8.44%
Best month	-	4.90%	4.90%	4.90%	7.47%	7.47%	0.00%	7.47%
Maximum loss	-2.31%	-2.31%	-2.31%	-6.34%	-12.71%	-16.49%	0.00%	-

Distribution permission

Austria, Germany, Switzerland, Luxembourg

¹ Important note on update status: The displayed date refers exclusively to the calculation of the NAV.
2 The Mountain-View Data Fund Rating calculates a computative ranking for funds using yield, volatility and trend data. For more information visit MVD Funds Rating

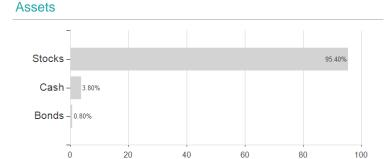
³ Displays the Ethical-Dynamical Ratio calculated according to standard criteria. The maximum value is 100. For more information visit EDA



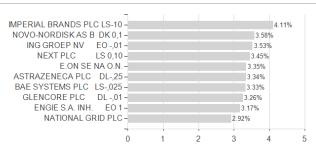


Capital Group European Growth and Income Fund (LUX) Zgdh-GBP / LU1217767315 / A14RTF / Capital Int. M. Co.

Assessment Structure



Largest positions



Countries Branches Currencies

