



## Multicooperation SICAV - Julius Baer Fixed Income Global Quality High Yield USD Ka / LU1643561084 / A2DUA2 /

Last 05/08/2024 <sup>1</sup>	Region		Branch			Type of yield	Туре	
92.10 USD	Worldwide	Worldwide		Corporate Bonds			paying dividend Fixed-Income Fund	
■ Multicooperation SICAV - Jul  Benchmark: IX Anleihen High \  2020	lius Baer Fixed Income Global C Yields 4.7	<u> </u>	5.06 2023	3.15	18% 16% 14% 12% 10% 8% 6% 4% 2% -2% -4% -6% -8% -10% -12% -14% -16%	Risk key figures  SRI 1  Mountain-View Funds  A A A A A A  Yearly Performan  2023  2022  2021  2020  2019	<b>A</b>	5 6 7  EDA <sup>3</sup> 68  +10.35% -12.97% +2.08% +7.75% +14.25%
Master data			Conditions			Other figures		
Fund type	Sing	gle fund	Issue surcharge		5.00%	Minimum investment	US	SD 500,000.00
Category	Bonds		Planned administr. fee 0.00%		0.00%	Savings plan -		
Sub category	Corporate Bonds		Deposit fees 0.00%			UCITS / OGAW Yes		
Fund domicile	Luxembourg		Redemption charge 3.00%			Performance fee 0.0		0.00%
Tranch volume	(05/08/2024) USD 68.13 mill.		Ongoing charges -		1 7		0.00%	
Total volume	(01/31/2024) USD 1,018.42 mill.		Dividends		Investment comp	any		
Launch date	7/7/2017 Yes 01.07.		07.11.2023 3.15 USD		3.15 USD	Grand-Rue 25, 1661, Luxembu		GAM (LU)
KESt report funds					5.06 USD			
Business year start					4.72 USD			Luxembourg
Sustainability type					6.36 USD	https://www.gam.com		
Fund manager	Bank Julius Bär &	Co. AG	12.11.2019		3.90 USD			
Performance	1M	6	M YTD	1Y	4	2Y 3Y	5Y	Since start
Performance	+0.47%	+6.84	1% +1.52%	+9.23%	+11.7	2% -1.42%	+13.86%	+22.24%
Performance p.a.	-			+9.21%	+5.7	1% -0.48%	+2.63%	+2.98%
Sharpe ratio	0.63	3.	75 0.25	1.72	0	.40 -0.97	-0.21	-0.17
Volatility	3.23%	2.80	0% 2.46%	3.16%	4.78	8% 4.41%	5.66%	5.02%
Worst month	-	-0.71	-0.71%	-0.94%	-6.1	2% -6.12%	-9.72%	-9.72%
Best month	-	3.89	9% 3.04%	3.89%	4.7	5% 4.75%	4.75%	4.75%
Maximum loss	-1.14%	-1.35	5% -1.35%	-2.52%	-7.1	1% -18.56%	-19.06%	-

Austria, Germany, Switzerland, Luxembourg

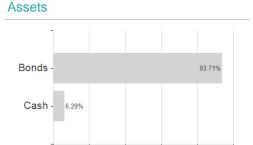
<sup>1</sup> Important note on update status: The displayed date refers exclusively to the calculation of the NAV.
2 The Mountain-View Data Fund Rating calculates a computative ranking for funds using yield, volatility and trend data. For more information visit MVD Funds Rating
3 Displays the Ethical-Dynamical Ratio calculated according to standard criteria. The maximum value is 100. For more information visit EDA





## Multicooperation SICAV - Julius Baer Fixed Income Global Quality High Yield USD Ka / LU1643561084 / A2DUA2 /


### Assessment Structure



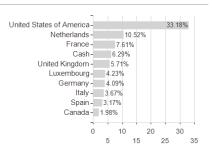
80

100

# Largest positions



## Countries



Issuer Duration Currencies

