



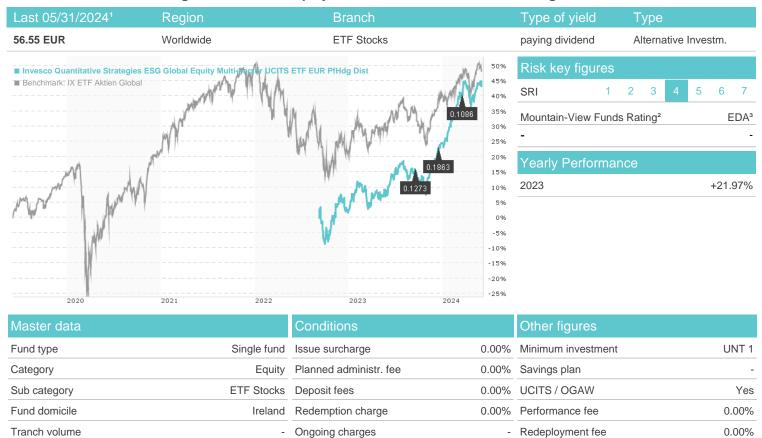
Invesco IM

https://www.invescomanagementcompany.ie

0.00%

Ireland

Invesco Quantitative Strategies ESG Global Equity Multi-Factor UCITS ETF EUR PfHdg Dist / IE0008YN55P8 /



Performance	1M	6M	YTD	1Y	2Y	3Y	5Y	Since start
Performance	+4.09%	+22.33%	+16.18%	+34.88%	-	-	-	+44.83%
Performance p.a.	-	-	-	+34.77%	-	-	-	+23.85%
Sharpe ratio	6.94	4.94	4.19	3.11	-	-	-	1.54
Volatility	8.16%	9.31%	9.62%	10.00%	0.00%	0.00%	0.00%	13.04%
Worst month	-	-4.05%	-4.05%	-4.05%	-4.99%	0.00%	0.00%	-4.99%
Best month	-	8.73%	5.93%	8.73%	9.53%	0.00%	0.00%	9.53%

-9.34%

-5.75%

0.11 EUR

0.19 EUR

0.13 EUR

0.40 EUR

0.14 EUR

0.00%

0.00%

Dividends

14.03.2024

14.09.2023

15.06.2023

16.03.2023

Yes 14.12.2023

9/7/2022

01.01.

-5.75%

Ethics/ecology

Distribution permission

Austria, Germany

Maximum loss

Total volume Launch date

KESt report funds

Business year start

Sustainability type

Fund manager

-1.02%

¹ Important note on update status: The displayed date refers exclusively to the calculation of the NAV.
2 The Mountain-View Data Fund Rating calculates a computative ranking for funds using yield, volatility and trend data. For more information visit MVD Funds Rating

³ Displays the Ethical-Dynamical Ratio calculated according to standard criteria. The maximum value is 100. For more information visit EDA

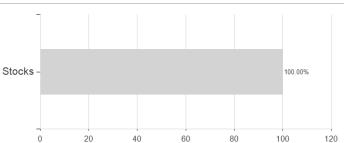





Invesco Quantitative Strategies ESG Global Equity Multi-Factor UCITS ETF EUR PfHdg Dist / IE0008YN55P8 /

Assessment Structure





Largest positions



Countries Branches

