



DWS Covered Bond Fund LD / DE0008476532 / 847653 / DWS Investment GmbH

| Last 05/17/2024 ¹ | Region | | Branch | | | Type of yield Type | | |
|--|-------------------------------|----------------|--|----------------------|--|--|---------------------|---|
| 48.72 EUR | Worldwide | | Bonds: Mixed | | | paying dividend Fixed-Income Fund | | |
| ■ DW Covered/S and Fund LU ■ Renchman, IX an eihen gemis | | | 0.05 | 0.05 | 3% 2% 1% 0% -1% -2% -3% -4% -5% -6% -7% -8% -9% -10% -11% -12% -13% -14% | Risk key figures SRI 1 Mountain-View Funds A A A A A A Yearly Performar 2023 2022 2021 2020 2019 | A | 5 6 7 EDA ³ 81 +4.82% -13.04% -2.39% +0.82% +2.36% |
| 2020 | 2021 | 2022 | Conditions | 2024 | | Other figures | | |
| Master data | Cinal | a. 6a. al | | | 0.500/ | Other figures | | LINTO |
| Fund type Category | Single fund Bonds | | Issue surcharge Planned administr. fee | | 2.50% Minimum investment 0.00% Savings plan | | | UNT 0 Yes |
| Sub category | Bonds: Mixed | | Deposit fees | | 0.00% | UCITS / OGAW | | Yes |
| Fund domicile | Germany | | Redemption charge | | 0.00% | | | 0.00% |
| Tranch volume | (05/17/2024) EUR 111.46 mill. | | Ongoing charges | | _ | Redeployment fee 0.00 | | 0.00% |
| Total volume | (03/28/2024) EUR 129.43 mill. | | Dividends | | | Investment comp | any | |
| Launch date | 5/26/1988 | | 24.11.2023 | | 0.05 EUR | | DWS Investment GmbH | |
| KESt report funds | Yes | | 25.11.2022 | 0.05 EUR | | Mainzer Landstraße 11-17, 6032 | | |
| Business year start | | 01.10. | | 0 | .05 EUR | c | | Main Germany |
| Sustainability type | - | | 20.11.2020 | 0.05 EUR 0.20 EUR | | https://www | | • |
| Fund manager | Rieper, | Rieper, Moritz | | | | | | ,,,,,,,,,,,,,,,,,,,,,,,,,,,,,,,,,,,,,,, |
| Performance | 1M | 6 | M YTD | 1Y | 2 | 2Y 3Y | 5Y | Since start |
| Performance | +0.35% | +1.88 | -0.77% | +2.59% | -3.40 | 6% -10.52% | -10.36% | +214.24% |
| Performance p.a. | - | | | +2.58% | -1.74 | 4% -3.63% | -2.16% | +3.23% |
| Sharpe ratio | 0.19 | 0. | 00 -2.12 | -0.39 | -1. | .22 -1.83 | -1.78 | -0.31 |
| Volatility | 2.67% | 2.96 | 2.78% | 3.17% | 4.58 | 3% 4.08% | 3.36% | 1.91% |
| Worst month | - | -1.17 | ' % -1.17% | -1.17% | -3.6 | 7% -3.67% | -3.67% | -3.67% |
| Best month | - | 2.06 | 2.06% | 2.06% | 2.58 | 3% 2.58% | 2.58% | 2.58% |
| Maximum loss | -0.51% | -1.73 | -1.41% | -1.73% | -8.30 | 0% -15.41% | -16.93% | - |

Austria, Germany, Switzerland

¹ Important note on update status: The displayed date refers exclusively to the calculation of the NAV.
2 The Mountain-View Data Fund Rating calculates a computative ranking for funds using yield, volatility and trend data. For more information visit MVD Funds Rating
3 Displays the Ethical-Dynamical Ratio calculated according to standard criteria. The maximum value is 100. For more information visit EDA



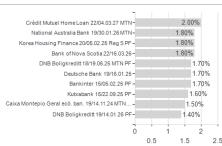


DWS Covered Bond Fund LD / DE0008476532 / 847653 / DWS Investment GmbH

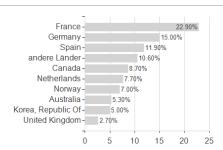
Assessment Structure

Assets Bonds - 99.50% Cash - 0.50%

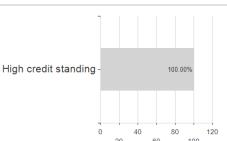
Largest positions



Countries

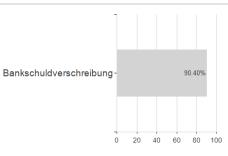


Rating



Issuer

100



Currencies

