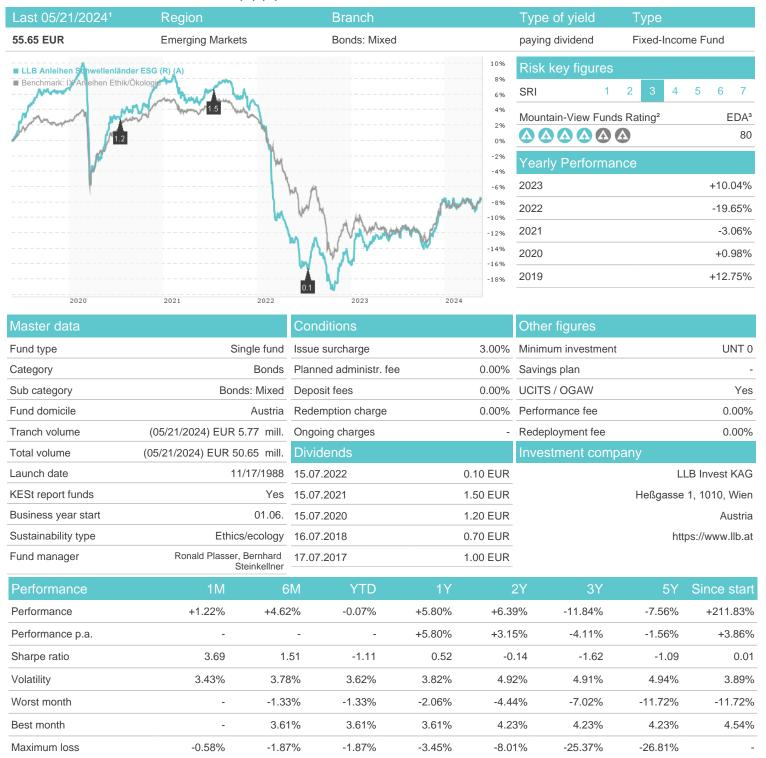




LLB Anleihen Schwellenländer ESG (R) (A) / AT0000859418 / 085941 / LLB Invest KAG



Distribution permission

Austria, Germany, Switzerland

¹ Important note on update status: The displayed date refers exclusively to the calculation of the NAV.
2 The Mountain-View Data Fund Rating calculates a computative ranking for funds using yield, volatility and trend data. For more information visit MVD Funds Rating

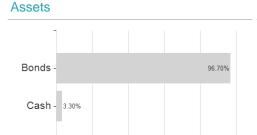
³ Displays the Ethical-Dynamical Ratio calculated according to standard criteria. The maximum value is 100. For more information visit EDA





LLB Anleihen Schwellenländer ESG (R) (A) / AT0000859418 / 085941 / LLB Invest KAG


Assessment Structure



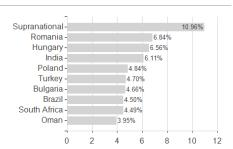
80

100

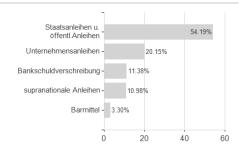
Largest positions



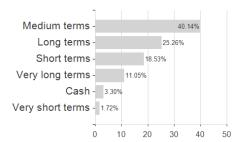
Countries



Issuer







Currencies

