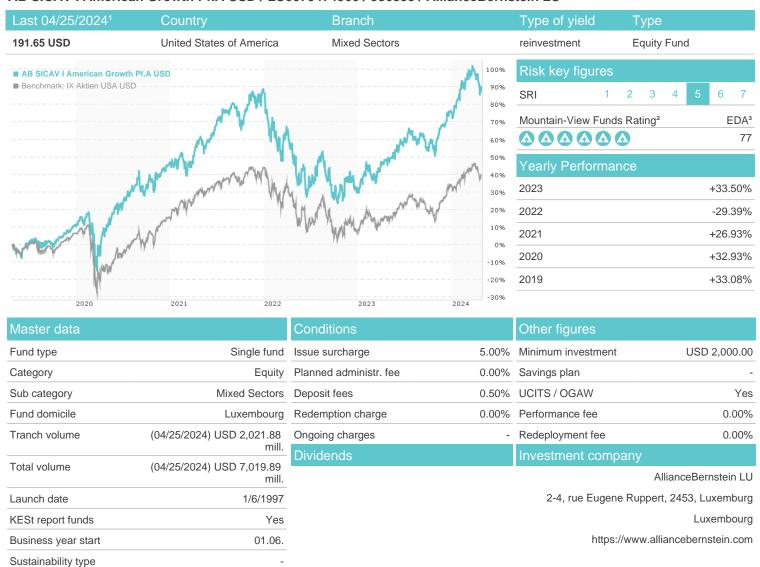




AB SICAV I American Growth Pf.A USD / LU0079474960 / 986838 / AllianceBernstein LU



Performance	1M	6M	YTD	1Y	2Y	3Y	5Y	Since start
Performance	-6.11%	+22.34%	+6.73%	+29.15%	+24.67%	+17.21%	+89.28%	+920.50%
Performance p.a.	-	-	-	+29.06%	+11.64%	+5.44%	+13.60%	+8.88%
Sharpe ratio	-3.81	3.13	1.25	1.76	0.37	0.07	0.43	0.23
Volatility	14.76%	14.68%	15.43%	14.32%	21.27%	20.85%	22.63%	21.29%
Worst month	-	-5.70%	-5.70%	-5.70%	-10.82%	-10.82%	-10.82%	-17.60%
Best month	-	9.23%	7.18%	9.23%	11.51%	11.51%	13.45%	14.59%
Maximum loss	-7.30%	-8.04%	-8.04%	-9.43%	-19.23%	-34.42%	-34.42%	-

Distribution permission

Fund manager

Austria, Germany, Switzerland, United Kingdom

Frank Caruso, John H. Fogarty,

Vinay Thapar

¹ Important note on update status: The displayed date refers exclusively to the calculation of the NAV.





AB SICAV I American Growth Pf.A USD / LU0079474960 / 986838 / AllianceBernstein LU

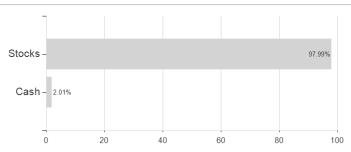
2 The Mountain-View Data Fund Rating calculates a computative ranking for funds using yield, volatility and trend data. For more information visit MVD Funds Rating

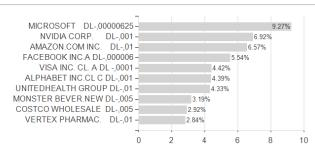
3 Displays the Ethical-Dynamical Ratio calculated according to standard criteria. The maximum value is 100. For more information visit EDA





Largest positions





Countries Branches Currencies

